

VORTISAND® C-SERIES FILTER

SUBMICRON SIDE STREAM FILTRATION FOR COMMERICAL COOLING LOOPS



Why Filter Your Cooling Water?

As energy efficiency and resource conservation gain more importance, facility owners and engineers are recognizing the dramatic improvements they can achieve by efficiently filtering their cooling water.

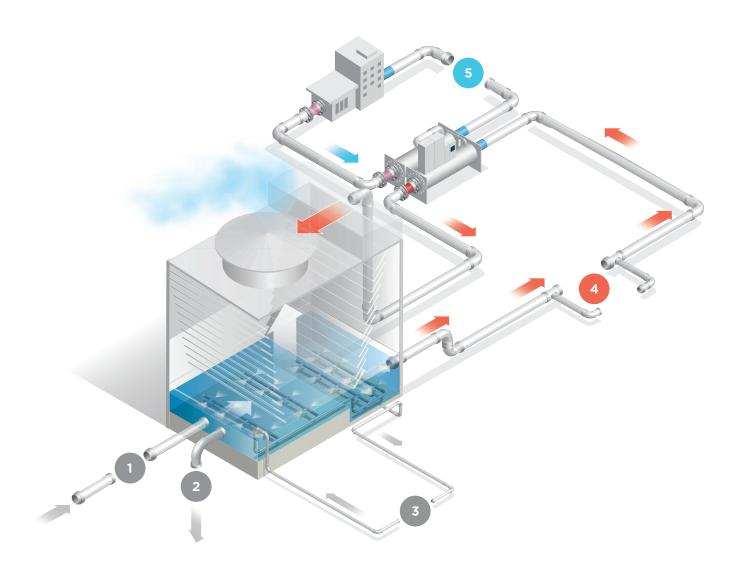
Cooling waters, in both open and closed loops, accumulate suspended solids as they recirculate. By count, the vast majority of these suspended solids are less than 10 micron in size and yet most filtration technologies are not able to remove them so they remain in the water to begin and fuel the fouling process.

The advantages of side stream filtration include:

- Reduced energy consumption by reducing fouling on heat transfer surfaces
- Improved effectiveness of anti-corrosion and biocide treatment
- Decreased nutrient sources and habitat for potential Legionella growth
- Minimized maintenance and downtime



Cooling Tower Water Treatment Process



	Cooling Water Process	Evoqua Technology Recommendations		
0	Make-up Water	VAF™ Filtration Systems V-Series™ Screen Filter VAF™ Filtration Systems Hydrocyclone Separator		
2	Blowdown Treatment	Contact Evoqua Representative		
3	Basin Agitation and Filtration	VAF™ Filtration Systems V-Series™ Screen Filter		
4	Side Stream/Full Flow Filtration	Vortisand* Microsand C-Series Filter VAF™ Filtration Systems V-Series Screen Filter		
5	Chilled Loop Filtration	Vortisand® Microsand C-Series Filter		

Vortisand® C-Series System Components: A Closer Look



Choosing the Right Filter for Your Cooling Application

Although many technologies have been used for side stream filtration, for over thirty years Vortisand submicron filters have been recognized as a leader in both performance and continued innovation in the industry.

The new C-Series builds on years of experience and customer feedback to provide a range of filters ideal for commercial cooling applications such as HVAC, data centers, central utility plants, hospitals, district energy facilities and many more. Some of the enhancements include:

FEATURES & BENEFITS

Optimized Layout

- 15% reduced footprint
- Simple, intuitive controls for easier operation and troubleshooting
- Piping layout designed for ease of installation and service
- Split skid design for maneuverability in tight spaces such as mechanical utility rooms

Dependable Safety and Reliability

- Dedicated enclosures for high and low voltage electronics to improve safety during operations
- Fail-closed valves to enhance safety and operational integrity
- Pressure vessels built to ASME code for added reliability and longevity

How it Works

FILTRATION MODE

Vortisand® filtration systems use exclusive VortiJet™ diffusers to generate a cross-flow pattern that flows parallel to the surface of the media. Combining this cross-flow pattern with fine 0.15 mm microsand media allows the filter to remove contaminants in two ways: (1) large contaminants are blocked by the microsand while the cross-flow patterns holds them in suspension and prevents them from blocking the surface, (2) finer contaminants that enter the microsand layer are trapped within the small voids between the media.

BACKWASH MODE

Contaminants trapped in suspension and within the microsand media (depth filtration) are easily removed using an automatic backwash cycle. Since the microsand media is lightweight, Vortisand filters' backwash cycles require less flow and shorter durations than traditional sand or multimedia filters.

The result is a technology that removes particles less than 1 micron in size at 4 to 5 times the hydraulic flow rate of other media filters, while requiring up to 50% less water for backwash.

MICROSAND VS BEACH SAND

*Relative size comparison. Not to scale.



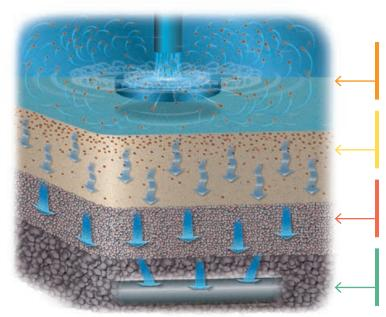
Beach Sand

Microsand 0.15 mm

Technology Benefits for Cooling Loops

- Submicron filtration: Removing the fine particles responsible for fouling cooling systems helps to keep cooling equipment operating at peak efficiency.
- Reduced footprint: High filtration rates mean Vortisand filters have one of the smallest footprints of any media filter.
- Automated operation/minimal maintenance: Vortisand filters are fully automated, require minimal maintenance and have a user-friendly interface complete with maintenance reminders.
- Lower cost of operation: Since the microsand media backwashes easily, Vortisand filters use up to 50% less water for backwashing than conventional media filters.

VORTISAND C-SERIES FILTER: AN INSIDE LOOK



Cross-Flow: VortiJet injector induces a cross-flow pattern across surface of media. Large particles are kept in suspension which prevent media surface blinding.

Microsand: Small particles penetrate the fine microsand media bed where they are trapped within the small voids between the media.

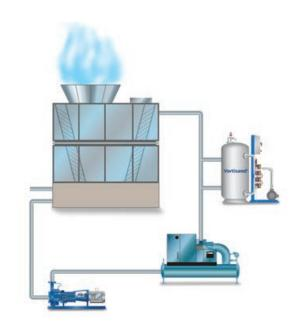
Support Structure: Larger media is used to act as a support structure for the microsand. These layers do not perform filtration.

Underdrain: Filtered water flows through the support layers and out through the wedge wire underdrain.

OPEN LOOPS

Sizing Your Side Stream Filter for Open Loops

While there are several possible configurations for installing a side stream filter on an open loop, Evoqua recommends the Vortisand® filter draw a side stream from the pressurized section of the loop downstream of the main recirculation pumps. This ensures adequate suction pressure to the Vortisand filter feed pump.



Cooling Tower Capacity Range (tons)	Cooling Tower Recirculation Rate (gpm)*	Model	Filter Capacity (gpm)	
290-490	870-1,470	VC-50	50	
430-725	1,290-2,175	VC-75	75	
670-1,100	2,010-3,300	VC-100	100	
930-1,550	2,790-4,650	VC-140	140	
1,333-2,222	4,000-6,667	VC-200	200	
1,867-3,111	5,600-9,333	VC-280	280	
2,300-3,900	6,900-11,700	VC-350	350	
3,900-6,700	12,000-20,100	VC-600	600	

^{*} Note Assumptions: Flowrate 3 gpm per cooling tower ton (12,000 BTU/hr). Based on 3-5% recirculation range. If there is overlap between two models, we recommend selecting the larger model to ensure the best water quality can be achieved. All selections should be confirmed by an Evoqua application engineer.

System Volume (thousands of gallons)	Model	Filter Capacity (gpm)		
60-190	VC-50	50		
90-280	VC-75	75		
145-430	VC-100	100		
200 - 600	VC-140	140		
300 - 900	VC-200	200		
400 - 1,200	VC-280	280		
500 - 1,500	VC-350	350		
860 - 2,600	VC-600	600		

CHILLED LOOPS

Sizing Your Side Stream Filter for Chilled Loops

Vortisand filters provide far better performance and require less labor than the bag or cartridge filters that are commonly used in closed loops, especially for larger loops. Sizing a side stream Vortisand filter for chilled and other closed loops is based on the volume of water in the loop. Evoqua recommends a Vortisand filter with a capacity sufficient to filter the entire volume once every 24 to 72 hours. A final selection should be made with the assistance of an Evoqua application engineer and taking into account the water quality, age of the piping and materials present.

Vortisand® C-Series Filter Models

VORTISAND C-SERIES FILTER FLOW MODEL PACKAGES

The Vortisand C-Series Filter comes in an indoor and outdoor trim package for your specific project needs.

Model	VC-50	VC-75	VC-100	VC-140	VC-200	VC-280	VC-350	VC-600
Capacity (gpm)	50	75	100	140	200	280	350	600
Min Flow Rate (gpm)	22	33	50	70	100	140	140	240
Backwash Flow Rate (gpm)	22	35	50	70	100	140	75	150

Vortisand C-Series Filter Trim Packages



INDOOR SERIES

- PVC Piping offers economy option and enhanced chemical compatibility
- NEMA 2 valve actuators



OUTDOOR SERIES

- Highest level components and specification
- Full 304 stainless steel system including both vessel and piping
- Improved welding quality (AWS D1.1) spec over copper
- Provides enhanced corrosion resistance to carbon steel
- NEMA 4X valve actuators





3584 Boulevard Poirier, Montreal, Quebec, H4R 2J5, Canada

+1 (888) 876-9655 (toll-free) +1 (514) 335-2200 (toll) vortisand.com evoqua.com

Vortisand® is trademark of Evoqua Water Technologies LLC, its subsidiaries or affiliates in some countries. All other trademarks are those of their respective owners.

 $All\ information\ presented\ herein\ is\ believed\ reliable\ and\ in\ accordance\ with\ accepted\ engineering\ practices.\ Evoqua\ makes\ no\ presented\ presented\$ warranties as to the completeness of this information. Users are responsible for evaluating individual product suitability for specific applications. Evoqua assumes no liability whatsoever for any special, indirect or consequential damages arising from the sale, resale or misuse of its products.